#11-118 / #11-486 INSTRUCTIONS Masonry Guides with Outside Fittings

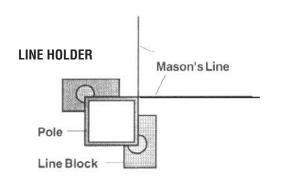
Bon Masonry Guides are the original and most versatile masonry guide system available. Use with all types of veneer or solid load bearing walls and block work. Made of high grade aluminum.

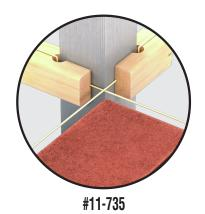
Choose Model C Poles with standard brick and modular scales or Model R Pole which are unmarked.

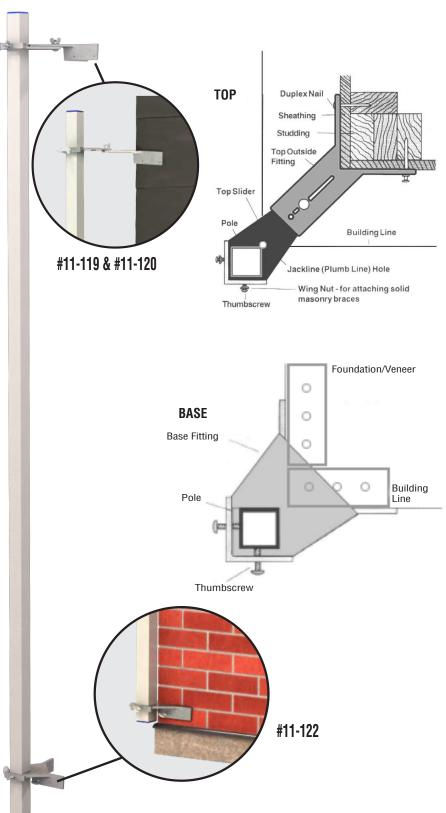
#11-118 Model C Guide with Outside Fittings #11-486 Model R Guide with Outside Fittings

Complete Outside Masonry Guide Set includes marked or unmarked 8-1/2" x 2" pole with these fittings

#11-119 Top Sliding Attachment
#11-120 Outside Top Fitting
#11-122 Outside Base Fitting
#11-735 Short Line Blocks (pr.)









INSTRUCTIONS

#11-658 / #11-657 Masonry Guides with Inside Fittings

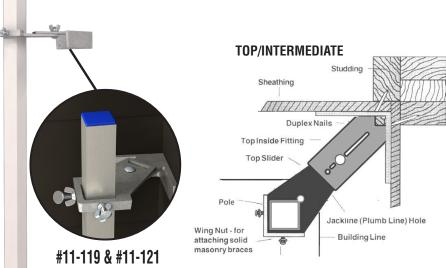
Bon Masonry Guides are the original and most versatile masonry guide system available. Use with all types of veneer or solid load bearing walls and block work. Made of high grade aluminum.

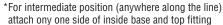
Choose Model C Poles with standard brick and modular scales or Model R Pole which are unmarked.

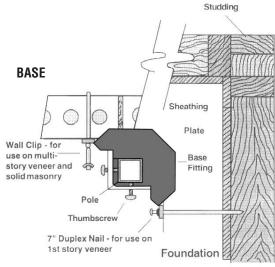
#11-658 Model C Guide with Inside Fittings #11-657 Model R Guide with Inside Fittings

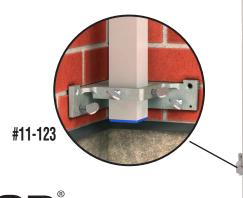
Complete Inside Masonry Guide Set includes marked or unmarked 8-1/2" x 2" pole with these fittings:

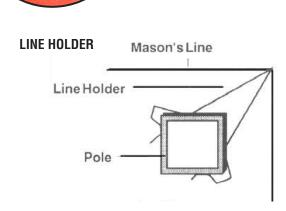
#11-119	Top Sliding Attachment
#11-121	Inside/Intermediate Top Fitting
#11-123	Inside/Intermediate Base Fitting
#11-124	Inside/Intermediate Line Holder











#11-124